

North Rowan Middle School

2022~

Rowan-Salisbury Schools

School Website: 🏚 (http://nrms.rss.k12.nc.us)

Grade Span: 06-08 Charter: No

512 Charles St, Spencer, NC 28159

Compare to Other Schools

2021-22 Overall Performance

View Performance by School or District Subgroup

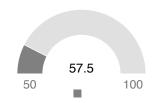
The accountability reports for the 2021-22 school year include all required components, including the calculation of School Performance Grades. Unlike the previous two school years (2019-20 and 2020-21), the U.S. Department of Education did not grant waivers from federal testing and accountability requirements for the 2021-22 school year. The U.S. Department of Education approved an addendum requested by the State

Board of Education to the state's Every Student Succeeds Act (ESSA) plan for relief from certain data requirements impacted by COVID-19. The addendum approval letter is available at https://www.dpi.nc.gov/media/14775/download?attachment (https://www.dpi.nc.gov/media/14775/download?attachment).



27

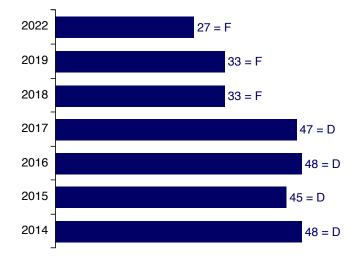
PERFORMANCE GRADE SCORE



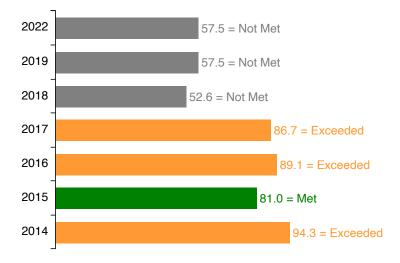
Academic Growth

Growth Range	Growth Status	
85.0-100.0	Exceeded	
70.0-84.9	Met	
50.0-69.9	Not Met	

Performance Grade Score History



Academic Growth History



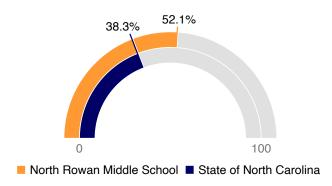


Note - To protect student privacy, some data values for small groups will be suppressed as "> 95%" or "< 5%" in the charts or tables below. For counts less than 10, no data will be displayed.

2021-22 Student Characteristics & Participation

This section describes some key measures about the students at this school.

Percentage Economically Disadvantaged



2021-22 Student Performance

Student Performance	Student Performance
by School/District	by Subgroup

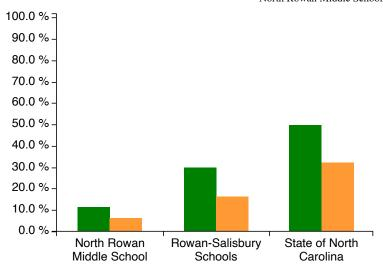
This section describes student performance in various test subject areas. Student test performance is reported as one of four achievement levels. Not Proficient is below grade level. Level 3 is grade level proficient. Levels 4 and 5 indicate students are on track for career-and-college readiness.

Proficiency in Subject Areas

Math Performance **6**

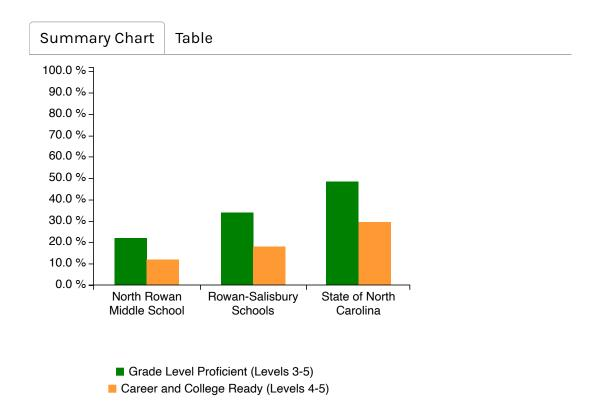
Summary Chart

Table



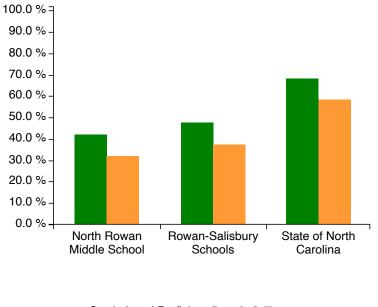
Grade Level Proficient (Levels 3-5)Career and College Ready (Levels 4-5)

Reading Performance



Science Performance

Summary Chart Table

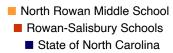


Grade Level Proficient (Levels 3-5)Career and College Ready (Levels 4-5)

Other Measures

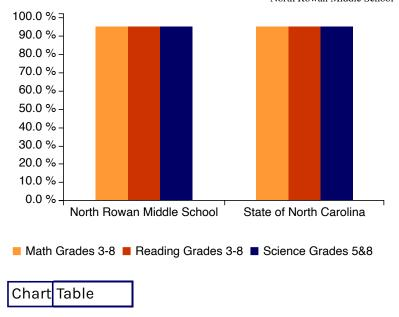
10.0 % 0.0 %

English Learner Progress 100.0 % = 90.0 % - 80.0 % - 70.0 % - 60.0 % - 60.0 % - 40.0 % - 30.0 % - 20.0 % - 20.0 % - 20.0 % - 20.0 % - 60.0 % - 20.0 % - 20.0 % - 60.0 % - 20.



Test Participation

Percentage of students participating in state mandated standardized testing.



Students with Disabilities Alternate Test Participation

The percent of tested students is expected to be below 1% at the state level. Most schools have so few students that this information may be masked to protect student privacy.

2021-22 Teachers and Qualifications

This section provides information on teachers and their qualifications.

National Board Professional Certified Teachers



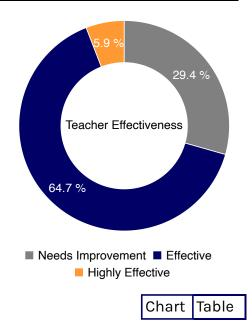
Summary Chart

Table

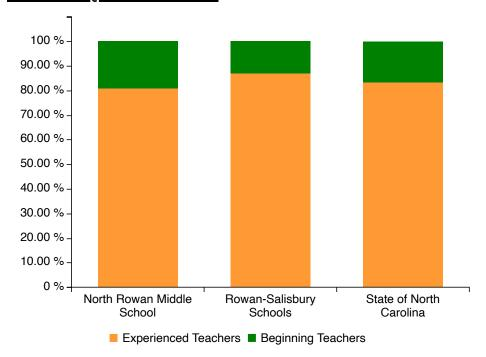
National Board Certified Teachers

■ North Rowan Middle School

North Rowan Middle School



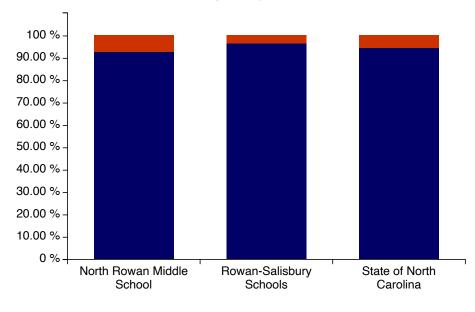
Teacher Qualifications



Summary Chart

Table

Non-Provisional/Emergency Licenses



■ Non-Provisional/Emergency Licenses ■ Provisional Teachers

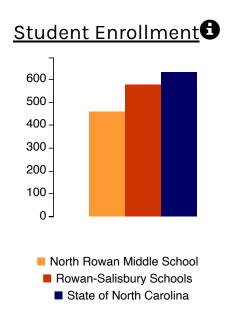
2021-22 School Environment

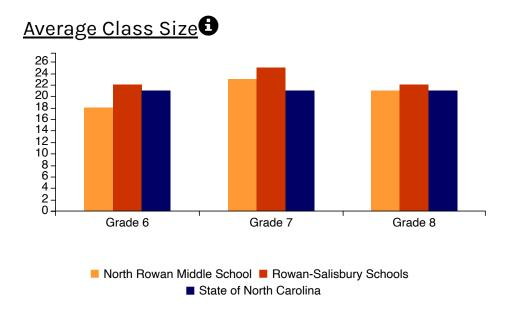
View Environment	View Environment	
by School/District	by Subgroup	

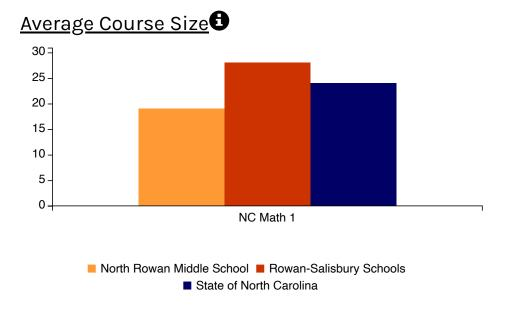
This section provides information on the school environment and facilities

Total Students

458







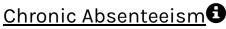
Suspension and Expulsion Rates (per 1000 students) 1,000= 900 -800 -700 -600 500 -400 -300 -200 -100 Short-term Long-term **Expulsions** In-school Suspensions Suspensions suspensions ■ North Rowan Middle School ■ Rowan-Salisbury Schools ■ State of North Carolina

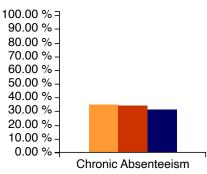
Chart Table

Rates of Criminal Acts, Bullying, Law Enforcement Referrals, and Arrests (per 1000 Students)

Agency	Criminal Acts	Bullying and Harassment	Referral to Law Enforcement A	rrests
North Rowan Middle School	54.59	50.22	0.00	0.00
Rowan- Salisbury Schools	8.02	16.66	0.11	0.00

Agency	Criminal Acts	Bullying and Harassment	Referral to Law Enforcement A	rrests
State of North	7.51	12.06	4.58	0.10
Carolina				





North Rowan Middle School
 Rowan-Salisbury Schools
 State of North Carolina



Arts Education •

The following arts education programs are offered at North Rowan Middle School.

		Theatre	Visual
Dance	Music	Arts	Arts

O Strategic Planning 2021-22

This section provides information on North Rowan Middle School's strategic planning, goals and progress.

- Title 1 Status 🔁
- Comprehensive or Targeted Support:

- Comprehensive Support and Improvement (CSI) Low Performing School
- Low Performing School Designations:
 - • NC Designated Low Performing School
 - • NC Designated Recurring Low-Performing School

1 Improvement Plans

North Rowan Middle School has created improvement plans to increase school performance and received the following funding amount.

Amount of Funding \$190,973

O Progress Goals **6**

This school has progress goals for Math Grades 3-8, and Reading Grades 3-8 in the following student groups - ALL, Black, Economically Disadvantaged, English Learners, Hispanic, Students with Disabilities, Two or More Races, and White.

Click the following link (https://accrpt.tops.ncsu.edu/essa_ltg/ltg.html) to see the progress of student groups at this school (note you will need to select this school again).